

Driving Learning Together

USD 250 Pittsburg Community Schools



Who are we? What's your story?


Destry Brown	Superintendent
Laura Earl	Pittsburg Community Middle School Assistant Principal
Courtney McCartney	Lakeside Elementary Principal
Rhonda White	Pittsburg High School Assistant Principal



Process for Success Not p

Not perfect the first time





Assessment Audit:

9 different assessments costing \$71,639 annually

Trained DLT/BLT - MTSS process, common vision, reviewed district wide assessments & interventions, begin Math

Implementation: Math in full swing; beginning Reading

Monitor & Adjust: collect/analyze data, retrain on intervention delivery





Core beliefs

- Focus on student-centered learning
- High quality staff that is trained
- Empower all students to learn
- Promote respect for self and others
- Leadership is an essential component to creating the change

System	Practices	Services
Leadership: all district leaders were involved and provided support to all teachers in the process	Assessment: began with iSTEEP and then moved to AIMSWeb	All: all students received core instruction
Professional Development: ongoing PD – district wide, by level and building	Curriculum: research based interventions uniform across district	Some: interventions provided to targeted students
Empowering Culture: all staff are actively involved in the process	Instruction: research based practices & differentiation	Few: intense supports/interventions are individualized for targeted students

Building Leadership Capacity at all Levels

- **<u>District Leadership Team</u>** administrators
- <u>District MTSS Leadership Team</u> teachers from buildings
- Building Leadership Teams at each building

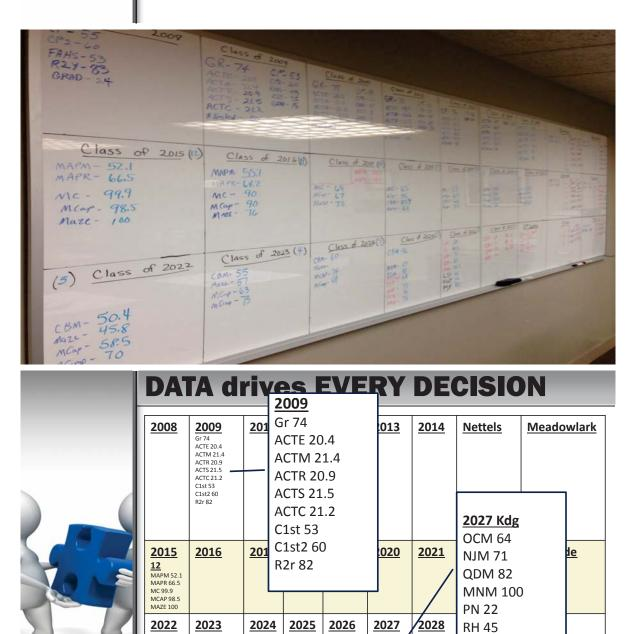




DATA drives EVERY DECISION

- District Dashboard
- Building Dashboards





Kdg

OCM 64 NJM 71 QDM 82 MNM 100 PN 22 RH 45 AL 39 AL 39



Minutes District Leadership Team

MTSS DLT Meeting Minutes

9/24/2013

- 1.) When we look at data as a district or building in building leadership team, we should look at the tier transitional report. This will place our bubble kids in appropriate tiers. It gives a true picture of the where a grade level picture of overall
- 2.) Classroom teachers should look at above and Below Target, rainbow report (Distribution report by scores and percentiles that is norm based.), and norm chart for progress monitoring.
 **(Brian will finalize this and report back to the team)
- 3.) The end of the year goal is for the following distribution... Tier 1 = 80% of students, Tier 2= 15% of students, and Tier 3= 5%
- The end of the year goal for Kind. is for 100% of our students to be at or above target in phoneme segmentation.
- The goal is for all 1st grade students to achieve at target or above by Dec. in Nonsense Word Fluency.
- 6.) Building Leadership Teams need to utilize the Tiered Transition Reports for Grade Level Status and Building Level Status Reports
- 1 0. items
 7.) Classroom level reports (Rainbow report) is utilized for instructional decision-making and classroom level status form.

Elementary Working	Together
---------------------------	----------

What was the biggest challenge implementing the system?

 Scheduling ...looking at every minute of day for core instruction and interventions

- 120 minutes core reading
- 80 minutes of core math
- 40 minutes of MTSS Reading
- 40 minutes of MTSS Math



Elementary Working Together

What was the biggest challenge implementing the system?

- Buy in...by all teachers in all buildings to strict structure of MTSS curriculum protocol for tiers I, II, and III
 - Large numbers of Students and Enough Staff managing large numbers of students requiring tier II and III services and not having enough staff to serve all
 - Fidelity to MTSS process...ensuring protocols are followed and data used properly to support groupings



Elementary Working Together



What was the biggest challenge implementing the system?

- Focusing on "why" or "relevance" of implementing
- Mainstreaming current practices into systematic way of doing things
- Shifting conversations from "what we think" about students to "what we know" about students
- Using AIMSweb data vs Classroom performance for grouping and progress monitoring

What was the **Biggest Impact on** building and student learning?

- Using same language, focus on common data, utilize common screener and progress monitoring
- Taking Ownership Include ALL staff and ALL students in process: setting goals and monitoring taking ownership
- Strategic in planning and utilization of data
- Student Growth where progress was previously slow or lacking
- PLCs, Data Crunch Collaboration, and Building MTSS Leadership Teams
- CORRECTIVE FEEDBACK LOOP



What Advice would you give To implement system wide change?

- It's a PROCESS it will take 3-5 years
- Starting Point find a starting point and build from that
 - Implement small steps (not everything at once)
 - Get good at one thing before moving to the next
- **Communication** is the key (follow system wide approach)
- Utilize the Feedback Loop at all levels (classroom, building, district)
- Data crunch meetings ensure the system is implemented with fidelity

PCMS Working Together

- MTSS is not a silo
- Purpose of MTSS is to create a sustainable system aligned with core and school improvement initiatives
- MTSS is congruent with Core
- Aimsweb data is a reflection of both the core curriculum and intervention programming.
- MTSS supports core instruction- Provides integrated, systemic approach to meeting the needs of all students

PCMS on Testing

- <u>Universal Screener</u>- Must test for accuracy and fluency. These are predictive of later academic success.
- **<u>Progress Monitoring-</u>** Must match the same skills as the universal screener.
- Amount of screeners, backwards testing, progress monitoring and diagnostics can be overwhelming to the system.

PCMS and Impact on Learning

- The skills of fluency and accuracy, in both reading and math, are not "caught" on State Assessments. State Assessments are not indicators of fluency or accuracy.
- The purpose of a school wide screener, such as AIMSweb, is to identify these skills and any issues with them.
- The purpose off MTSS is to offer a class time to work on those skills specifically and therefore impact the grade level core instruction. With our target we are able to offer support and differentiation to all students.
- We are **closing gaps** in our students' learning at their instructional level while assuring their core grade level instruction is in place.





PCMS and Impact on Learning

- In the content areas of math and reading, which impact all content area learning, when fluency suffers, comprehension slows.
- Reactive thinking is strengthened by increasing the ability to process information in accuracy, fluency and comprehension.
- Focusing on fluency is important to increase the ease in which students can access information and knowledge.

PCMS on Vital Steps of the MTSS process

Step 1: Universal School Wide Screener (Benchmark) 3 times per year

Test all students with the MAZE, MCAP, MCOMP. Sixth grade also is tested on the RCBM.

Any student that flags would be back tested using the RCBM for reading and MCOMP and MCAP for math.

Step 2: Use Data to Place in Skill Support Needed

Use the <u>four quadrant</u> sort to determine missing skills in reading. If in quadrant 3 a phonics diagnostic must also be administered. Math place by instructional level.

PMCS on Vital Steps of the MTSS process

Step 3: Selection of Instructional and Curriculum Support Fidelity to the curriculum protocol



Step 4: Planning and Starting MTSS Staff meet and go over student placements Staff is trained on resources they will be using



<u>Step 5: Progress Monitoring</u> Students are progress monitored according to their placements using AIMSweb Goals for each student will be based off of the Benchmark Testing



PCMS on Vital Steps of the MTSS process

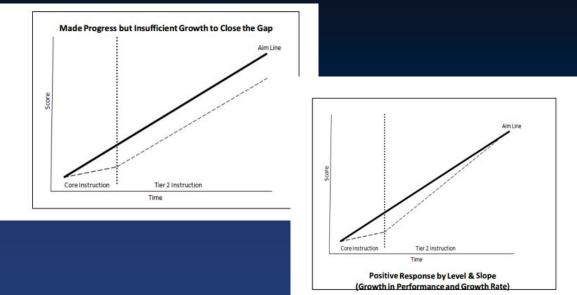
Step 7 Reviewing Progress

Teachers meet to review progress of students using the progress monitoring data

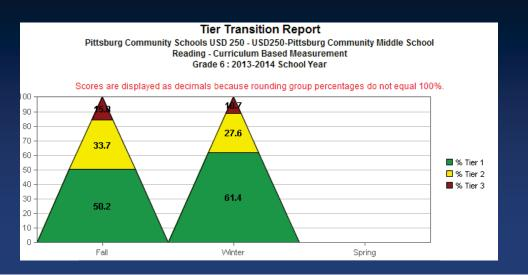
We take into consideration the following:

- Data
- Absences
- Behavior
- Fidelity of Instruction and Interventions
- Outside family factors or disturbances
- We will discuss and make decisions on the following:
 - Will the student move a tier
 - Will we continue instruction and interventions in place
 - Will we modify the instructions and interventions in place
- Document the decisions!

PCMS Aim Line



PCMS: What does our data say? December 2013 Aimsweb Data – 6th RCBM





PCMS: What does the data suggest?



- When a building has a high percentage of students who fail to reach the benchmark at grade level, it may indicate problems within core instruction and curriculum. Even outstanding supplemental and intensive interventions cannot serve to support students who are failing because of issues within the core curriculum. (MTSS Implementation Guide)
- It can also suggest issues with MTSS programming, interventions, and implementation (including feedback loop).
- We must examine both possibilities and plan for refinement.
- We must look at increasing time for tiered kids.

PCMS: This is a process (a long one)



• Multi-year



- Feedback Loop
- Refinement (Change) is constant, intentional and

dynamic.

PCMS: Lessons We Learned

- The more people involved with testing and the data discussions the better
- Very powerful for students to track their progress and know their goals
- Keep fidelity to the curriculum protocol
- Get good representation on your building committee to ensure the feedback loop works
- Make the schedule fit for your building this took multiple refinements for us.
- Everyone must be involved! Requires flexibility. It's an ever changing process.
- Always be willing to inconvenience yourself for a child.




PHS Demographics & Other Info

• 817 students


- 53% economically disadvantaged
- 75% white
- 11% Hispanic
- 5% African American
- 9% Other ethnicity
- 65 Faculty + ~30 support staff
- 7 AP courses
- Core classes vs support/assist
- Special Education
 - Inclusion, Resource Room, Low-Incidence, Gifted, VI, Deaf/Blind

Diploma

- Partnership to offer college credit:
 - PSU (24 college hours), FSCC (Welding, Carpentry, Masonry, EMT, Culinary, Cosmetology), and LCC (CNA)



PHS: Working Together





PHS Getting Started

- Created Building Leadership Team for MTSS Math
 - Math, English, Social Studies, Special Education
- Developed Vision/Mission Statement for MTSS
 - All students' academic and transition outcomes will be monitored through data that will be used to guide instruction, curriculum, and assessments.

• Developed Core Beliefs

- We Believe...
- This means....
- This does not mean...

PHS Scheduling

Teachers:

- 50 minute Personal Plan
- 50 minute Core Team Plan
- Teach five 50 minute classes
- 30 minute Dragon Time

Students:

- Seven 50 minute classes + 30 minutes DT
- Tier 3 50 minute class
- Tier 2 30 minute class



N

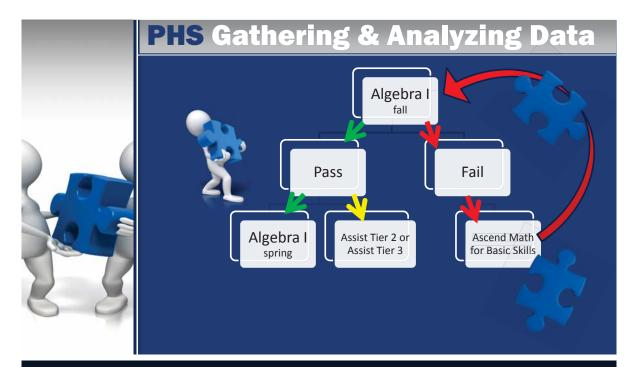
PHS: Scheduling

Pittsburg	High Sc	hool	
Fa Monday-Friday B	ll 2014 Sell and Lunch S	chedule	;
		40 minutes	_
1 st Period Second Opportunity	7:40-8:29 8:29-8:39	10 minutes	
Breakfast 2 nd Period	8:39-9:28	49 minutes	
3 rd Period	9:32-10:21	49 minutes	
4 th Period 5 th Period	10:25-11:14	48 minutes - classes w/ 1" lunch 48 minutes - classes w/ 2" lunch	
(Lunch served)	10-20 1-20	49 minutes - classes w/ 3" hindh 49 minutes	
6 th Period 7 th Period	12:39-1:28 1:32-2:21	49 minutes	
Dragon Time	2:25-2:55	30 minutes	



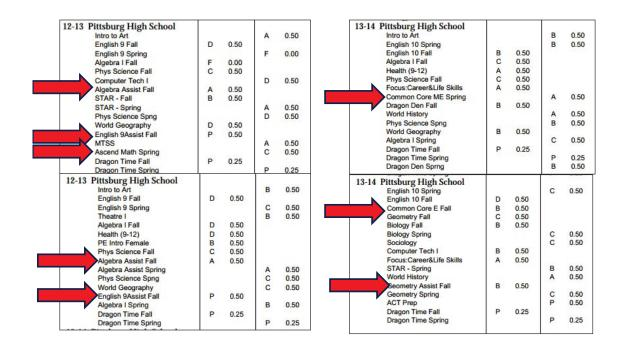
PHS Diverse Performance Levels

Student Name	Total Score	Performance Summary	Potential Instructional Action
Student 1	28.0	Tier 1	Continue Current Program
Student 2	8.0	Tier 1	Continue Current Program
Student 3	7.0	Tier 2	Further Assess and Consider More Intensive Instruction
Student 3	6.0	Tier 2	Further Assess and Consider More Intensive Instruction
Student 4	5.0	Tier 3	Begin Immediate Problem Solving
Student 5	0.0	Tier 3	Begin Immediate Problem Solving

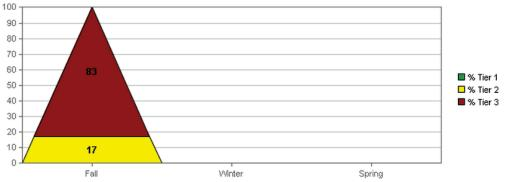


PHS: How Did We Do?

Fall 2012:	55 students in Algebra Assist
	43 passed Algebra I fall
Fall 2013:	68 students identified in red & yellow 20% failed who did not have Assist 10% failed who did have Assist









- Corrective Feedback Loop
- Utilizing Data to help make decisions
 - do better job of identifying students in need
 - continue interventions for fall AND spring
- Involve all staff
 - All math teachers administer the assessments and analyze data as a team
 - All English teachers now administer the assessments; one person coordinates the flow of data, however, they work as team
 - Engage all teachers to understand assessment reports and participate in purposeful planning



Driving Learning Together

